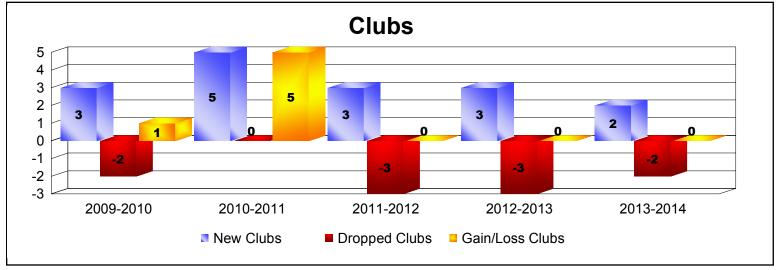
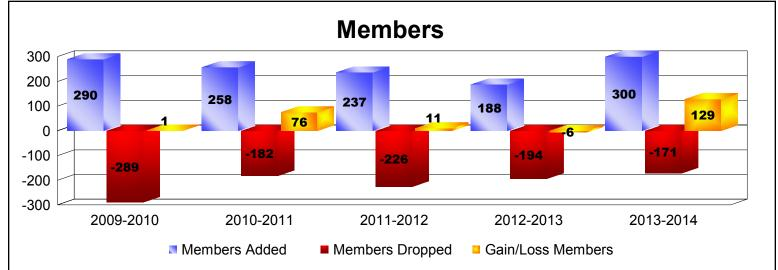
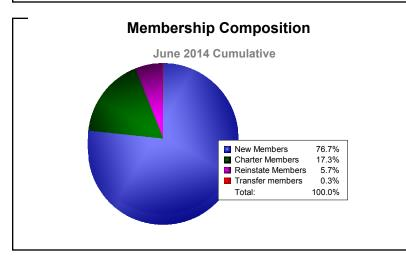
District B 2

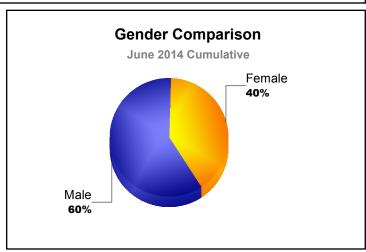
As of June 2014 Cumulative

Year	New Clubs	Dropped Clubs	Gain/ Loss Clubs	New Members	Charter Members	Reinstate Members	Transfer Members	Total Member Added	Total Members Dropped	Gain/ Loss Members
2009-2010	3	-2	1	100	102	83	5	290	-289	1
2010-2011	5	0	5	140	107	9	2	258	-182	76
2011-2012	3	-3	0	103	109	20	5	237	-226	11
2012-2013	3	-3	0	73	92	22	1	188	-194	-6
2013-2014	2	-2	0	230	52	17	1	300	-171	129
Average	3	-2	1	129	92	30	3	255	-212	42









MBR0065 Page 1 of 1 9/2/2014 12:32:33PM